

POD E - GROUND FLOOR **Existing Conditions**

TOTAL RSF

29,706 RSF

FLOOR TO FLOOR HEIGHT 16' 2.5"

POD H - GROUND FLOOR Existing Conditions

TOTAL RSF

31,324 RSF

FLOOR TO FLOOR HEIGHT 16' 2.5"

TOTAL RSF

59,286 RSF

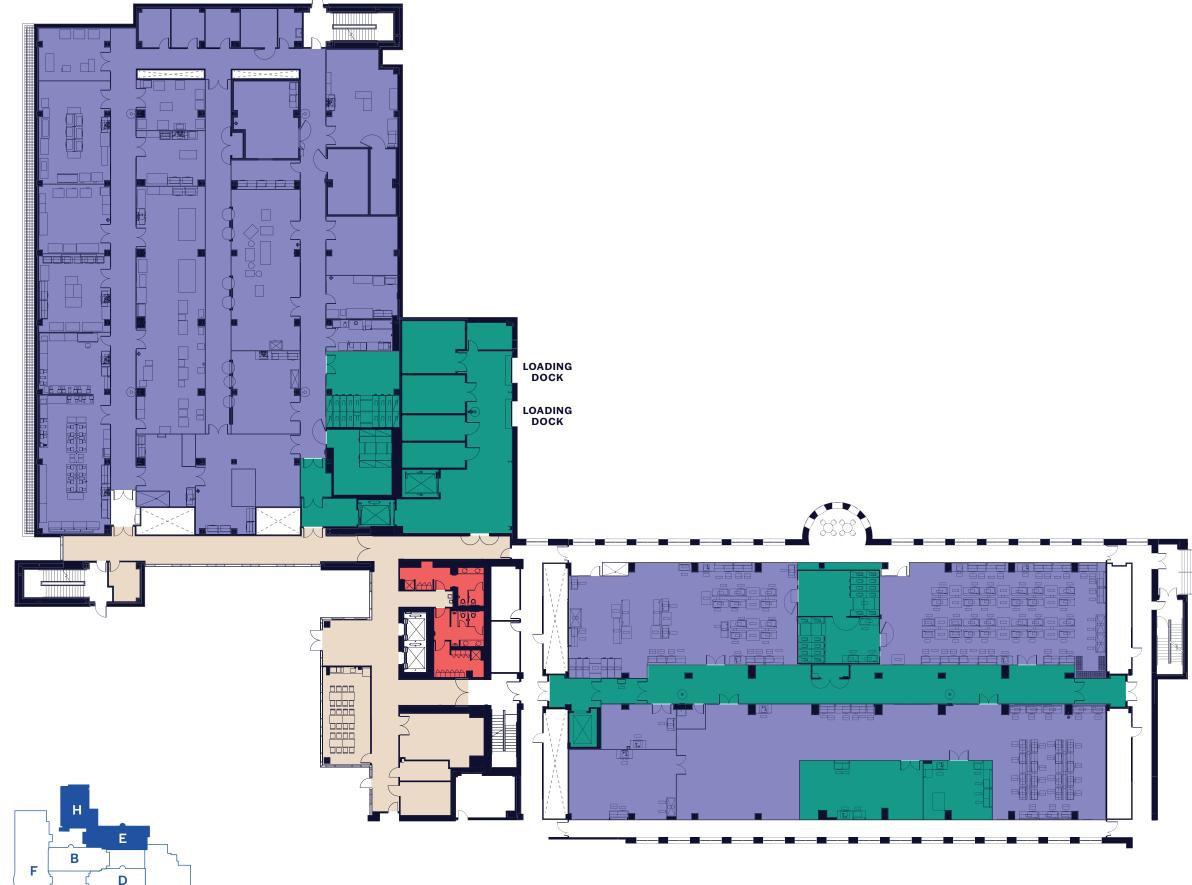
KEY

Office Space **Biomanufacturing Space** Lab Support **Employee Bathrooms**

NESTCENTER.COM LEASING@NESTCENTER.COM 2000 GALLOPING HILL ROAD KENILWORTH, NJ 07033











POD E - FLOOR TWO

Existing Conditions

TOTAL RSF 29,706 RSF

FLOOR TO FLOOR HEIGHT 16' 2.5"

POD H - FLOOR TWO

Existing Conditions

TOTAL RSF 27,500 RSF

FLOOR TO FLOOR HEIGHT 16' 2.5"

TOTAL RSF

55,571 RSF

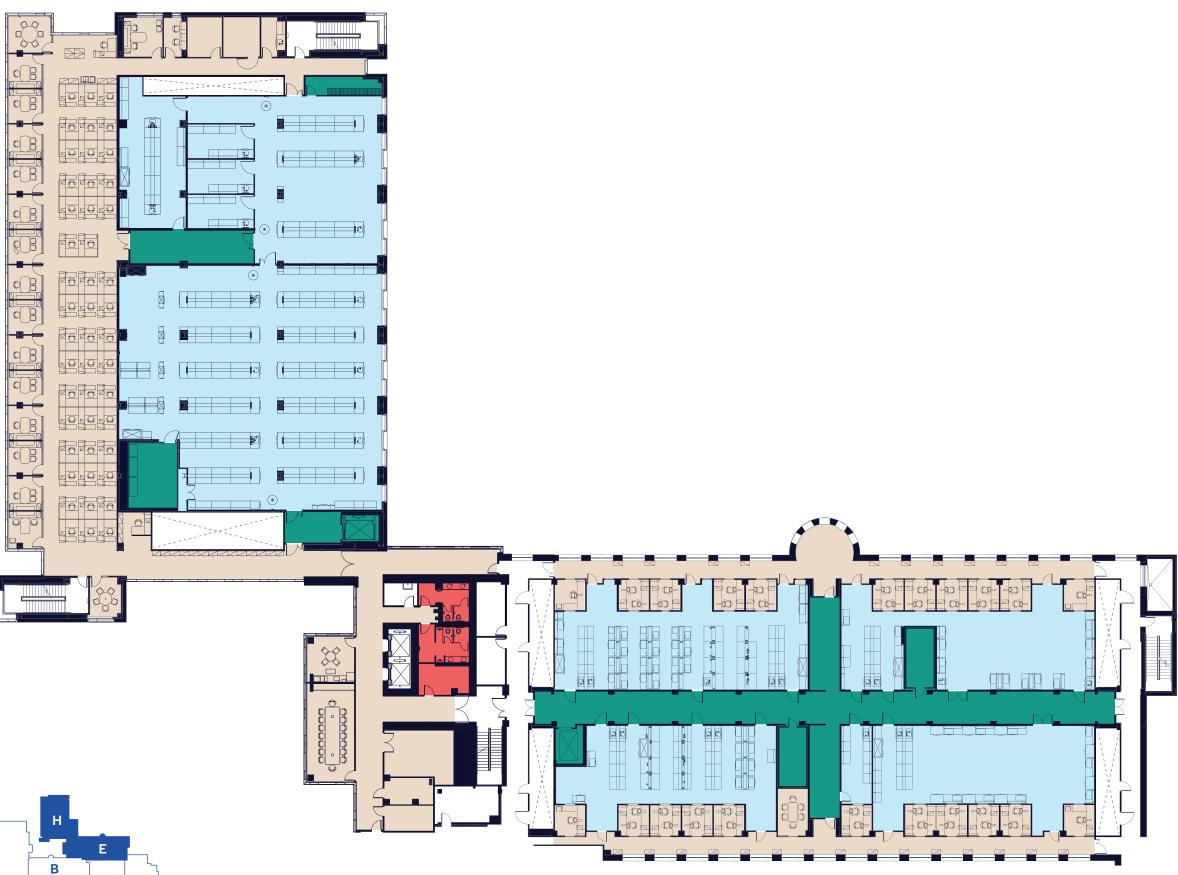
D

KEY

Office Space **Employee Bathrooms** Lab Space Lab Support

NESTCENTER.COM LEASING@NESTCENTER.COM 2000 GALLOPING HILL ROAD KENILWORTH, NJ 07033











POD E - FLOOR THREE

Existing Conditions

TOTAL RSF 29,706 RSF

FLOOR TO FLOOR HEIGHT 16' 2.5"

POD H - FLOOR THREE

Existing Conditions

TOTAL RSF 27,500 RSF

FLOOR TO FLOOR HEIGHT 16' 2.5"

TOTAL RSF 55,571 RSF

KEY

Office Space

Employee Bathrooms

Lab Space

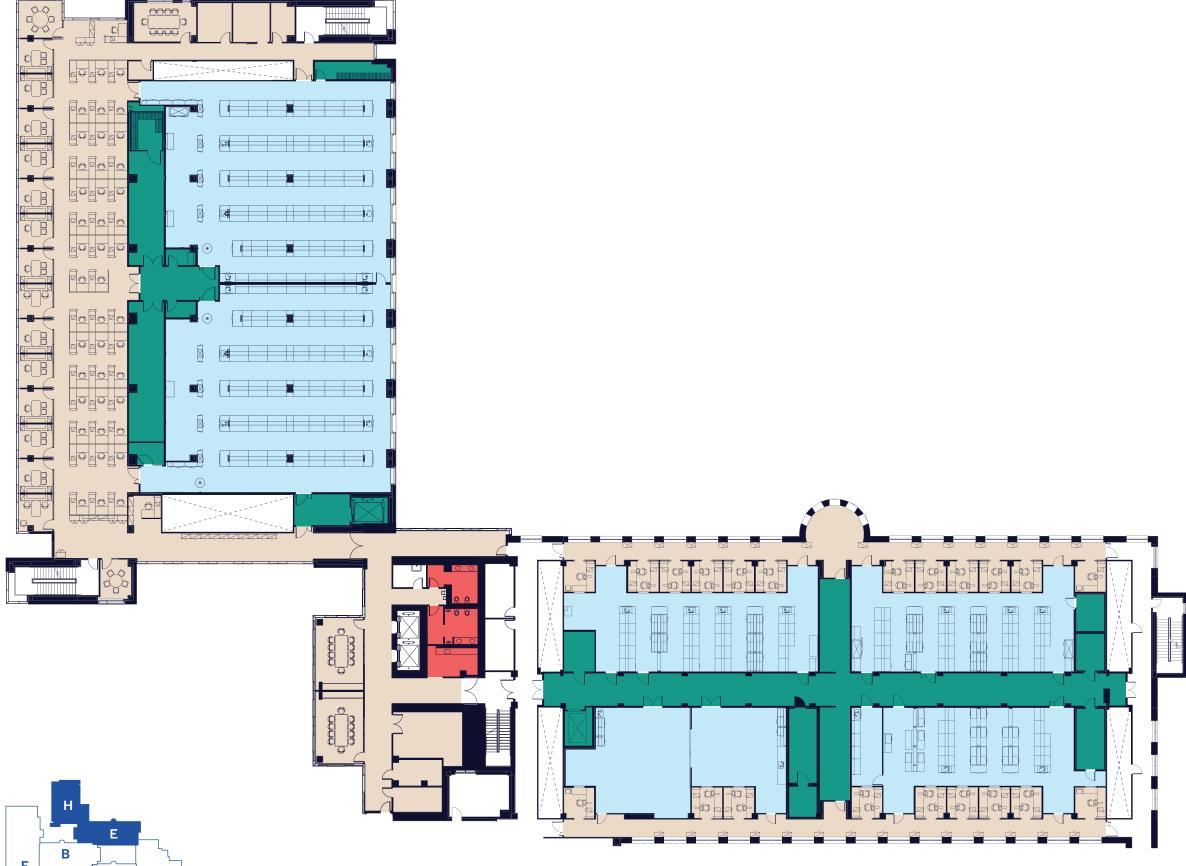
Lab Support

NESTCENTER.COM
LEASING@NESTCENTER.COM
2000 GALLOPING HILL ROAD
KENILWORTH, NJ 07033

D











POD E - FLOOR FOUR

Existing Conditions

TOTAL RSF 29,706 RSF

FLOOR TO FLOOR HEIGHT 16' 2.5"

POD H - FLOOR FOUR

Existing Conditions

TOTAL RSF 27,500 RSF

FLOOR TO FLOOR HEIGHT 16' 2.5"

TOTAL RSF 55,571 RSF

KEY

Office Space
Employee Bathrooms
Lab Space
Lab Support

NESTCENTER.COM
LEASING@NESTCENTER.COM
2000 GALLOPING HILL ROAD
KENILWORTH, NJ 07033

D





